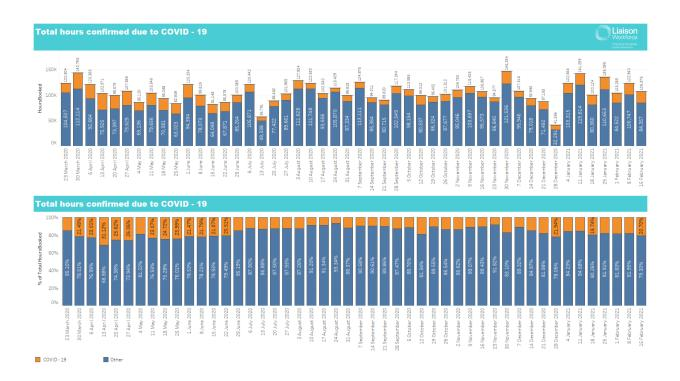


Changing the global health economy

A weekly report presenting additional hours booked by NHS trusts in England due to COVID-19, nationally and by region.

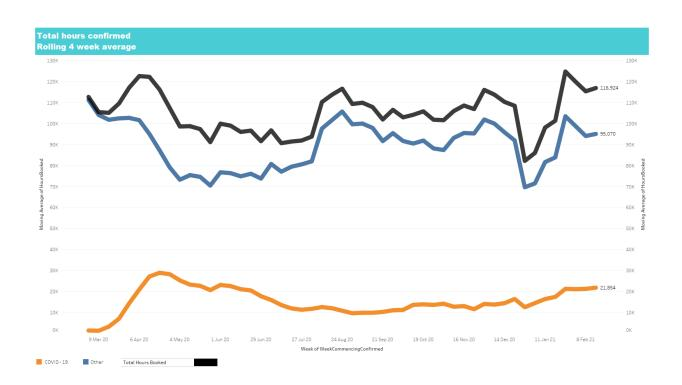
- After 2 weeks of a reduction in hours booked, there was a stark rise in the overall 4 week rolling average to 116k hours, with the COVID-19 bookings showing a more gradual climb to just under 22k hours booked.
- Each region saw a decrease last week, except for North East & Yorkshire, which saw bookings nearly double.
- General Medicine continues to be the main specialty booked for COVID-19 bookings, followed by Chemical Pathology

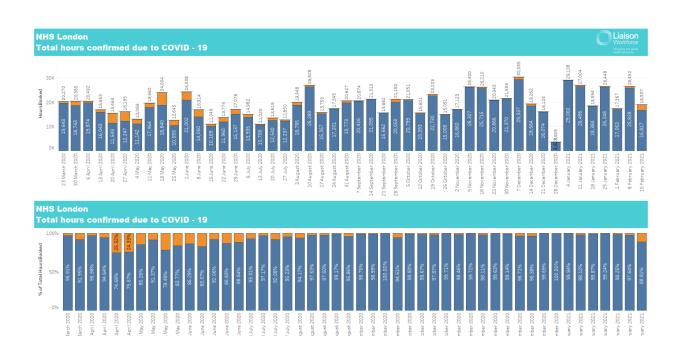
National Overview



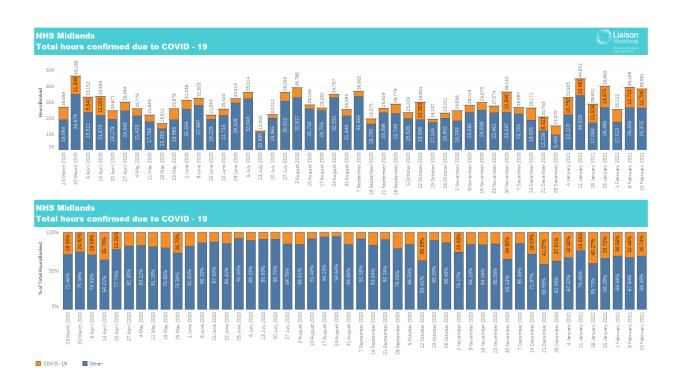
Liaison Workforce Liaison Court, Vincent Road, Worcester WR5 1BW T +44 (0)845 603 9000 E info@liaisongroup.com www.liaisongroup.com





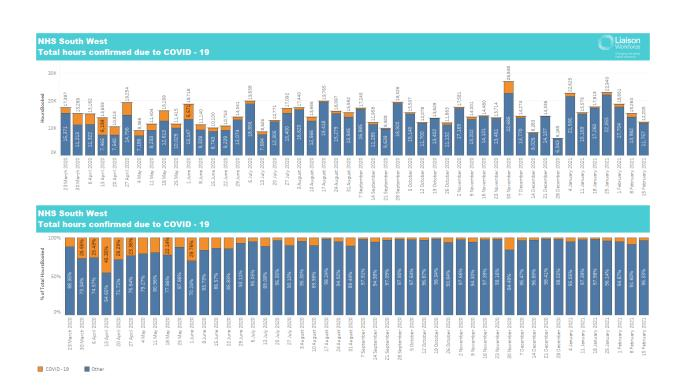


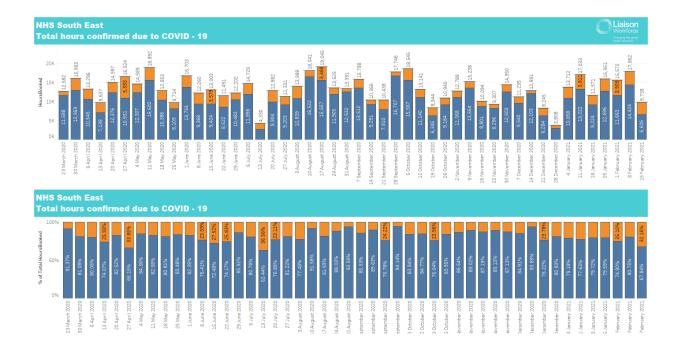




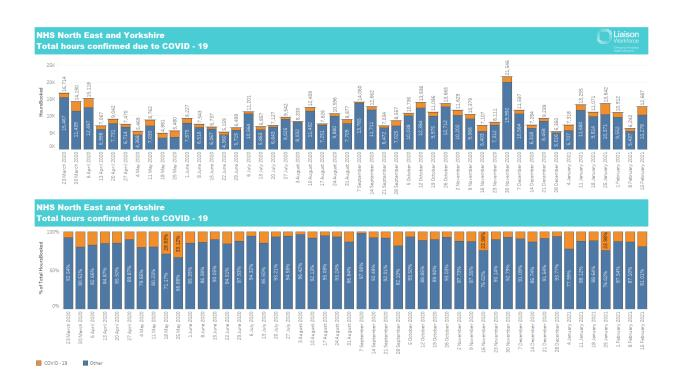
NHS North W Total hours c		due to (COVID ·	- 19																							Liaisc Norkfor	on ce
HuntBooted 33March 2020 19 859 23344 30March 2020 21 859 6354 30March 2020 21 859 6354 4 April 2020 12 516 4674 17 393	12,520 7,40 14,879 5, 8,217 5,055 13,27	4 Mmy 2020 12,119 16,902 11 Mmy 2020 11,341 10,057 21,398 18 Mmy 2020 10,202 5,400 15,002	10,271 4,629 10,315 6,130	BJune 2020 10,231 7,715 17,946 15June 2020 9,095 5,090 14,185	22June 2020 11,099 5,674 15,772 29June 2020 10,221 6,245 16,466	6 July 2020 16,038 20,005 13 July 2020 8,301 9,808	20 July 2020 12,714 16,166 27 July 2020 12,616 13,968	23,443	10 August 2020 16, 262 18, 995 17 August 2020 10, 158 12, 666	24 August 2020 15,887 18,282 31 August 2020 10,625 13,492	14,017	14 September 2020 12,073 14,329 21 September 2020 14,045 17,089	14,603	5 October 2020 15,242 4,429 19,671 12 October 2020 9.371 12,486	12,328	15,608 6,897	Z November ZUZU 18, ZUU 4, 594 ZZ, 549 9 November 2020 14, 416 17, 979	16 November 2020 15,021 17,149	23 November 2020 11,990 13,181 21556 217,722 21556	9,180 11,821	14 December 2020 13, 383 16, 520	11,0	4,157 6,171 10 775	4-January 2021 13,271 15,916	18 January 2021 7,356 9,964	25 January 2021 8,730 10,562	1 February 2021 10,006 13,571 8 February 2021 11,309 13,668	9,629
NHS North Without a second sec	Confirmed %60% 350% 91619 %60% 28 60% 91619 %60% 28 60% 91619	74.34% 25.66% 53.00% 47.00%	65.39% 34.61% 63.93% 31.07% 62.72% 37.28%	57.01% 42.99% 64.12% 35.88%	66.17% 33.83% 62.07% 37.93%	80.17% 84.63%	78.64% 90.32%	Ű	85.61% 80.20%	86.90%		84.26% 82 1996		77.48%		69.35% 30.65%	80.71% 80.18%		90.96% 82 21%		81.01%	75.15% 24.85%	67.37% 32.63%		7.	82.65%	73.73% 26.27% 82.74%	87.55%
3March 2020 3March 2020	ь Аргіі 2020 L3 Аргіі 2020 20 Аргіі 2020 27 Аргіі 2020	4 May 2020 11 May 2020	18 May 2020 25 May 2020 1 June 2020	8June 2020 15June 2020	22 June 2020 29 June 2020	6 July 2020 13 July 2020	20 July 2020	August 2020	August 2020 August 2020	August 2020	tember 2020	tember 2020	tember 2020	October 2020	Actober 2020	October 2020	/ember 2020 /ember 2020	vember 2020	Jember 2020	cember 2020	cember 2020	cember 2020	cember 2020	anuary 2021	anuary 2021	lanuary 2021	Ibruary 2021 Ibruary 2021	thruary 2021

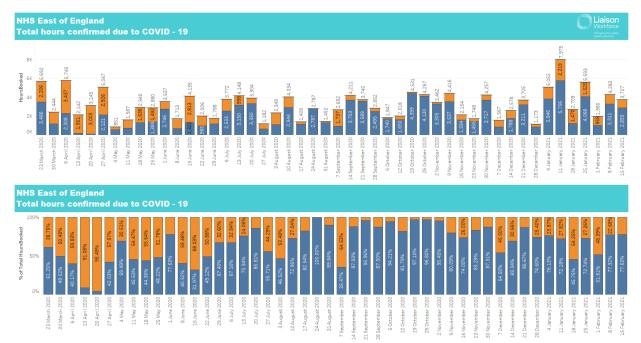














Changing the global health economy

Data source:

Based on booking data from over 60 trusts using STAFFflow and TempRE.

Confidentiality:

Recipients may not copy, reproduce, distribute, publish, display, modify, create derivative works, transmit, or in any way exploit any of the content contained in this report. All rights reserved.

Copyright © 2021 Liaison Financial Services Ltd