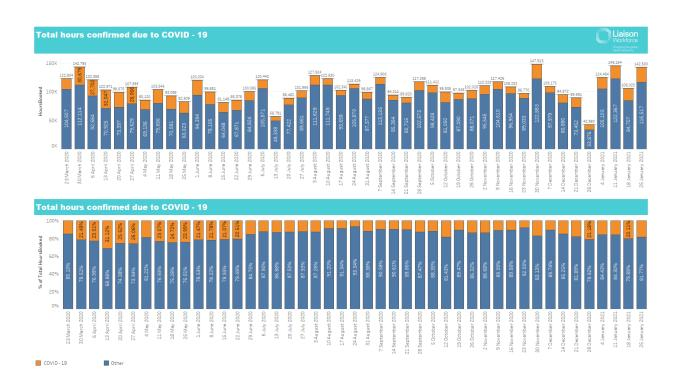


Changing the global health economy

# A weekly report presenting additional hours booked by NHS trusts in England due to COVID-19, nationally and by region.

- The four week rolling average of non COVID-19 and overall bookings continue to increase
- COVID-19 bookings are also increasing on average and are now at over 22k hours.
- Nationally, there was an increase in the number of hours booked, increasing 34% to 142,500 hours this week. Of these, COVID-19 hours accounted for 18.23% compared with 20% the previous week.
- All regions saw an increase in the overall number of hours booked this week.
- In the Midlands, the number of hours booked increased by 38% week on week.
- General Medicine, Chemical Pathology and Anaesthetics were the specialties with the highest number of COVID-19 hours this week.

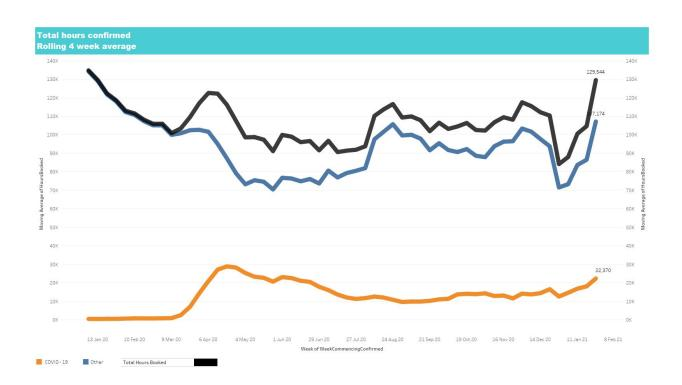
#### **National Overview**



Liaison Workforce Liaison Court, Vincent Road, Worcester WR5 1BW T +44 (0)845 603 9000 E info@liaisongroup.com www.liaisongroup.com



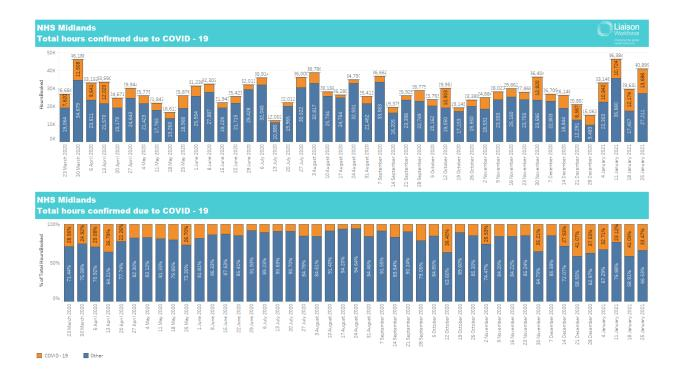
Changing the global health economy







Changing the global health economy



19-35-79-84 17-36 1000000 1000000 1000000 1000000 1000000 10000000 10000000 10000000 100000000 1000000000000000000000000000000000000	$ \frac{1}{9^{2}} 1$	28, 23,364	0,444														27,083									22	5092,61									
0 0	North 25 20% 27 20% 26 20% 27 20% 26 20% 27 20% 26 20% 27 20% 26 20% 27 20% 26 20% 27 20% 26 20% 27 20% 26 20% 27 20% 26 20% 27 20% 26 20% 27 20% 26 20% 27 20% 26 20% 27 20% 26 20% 27 20% <th27 20%<="" th=""> 27 20%<th>19,889</th><th>21,865 12,506 4,874 87</th><th>12,520 7,404</th><th>14,879 5,961 8,217 5,055 22</th><th>16,302</th><th>11,341 10,057</th><th>10,202 5,400</th><th>10,315 6,130</th><th>10,231 7,715</th><th>14,185 060'S 560'6</th><th>11,099 5,674</th><th>10,221 <b>6,245</b></th><th>16,038</th><th>8,301</th><th>12,616 10</th><th>23,443</th><th>16,262</th><th>10,158 00 15.887</th><th>13,492 929'01</th><th>210'51</th><th>12,073 35 14.045</th><th>14,603</th><th>15,242 4,429</th><th>2,43€ 1,22°6</th><th>465 965,21</th><th>13,000 0,007</th><th>17,963</th><th>15,389</th><th>3,730 685'71</th><th>17,754</th><th>9,164 %</th><th>15,50</th><th>7,702 659 'S</th><th>12,149</th><th>13,350</th></th27>	19,889	21,865 12,506 4,874 87	12,520 7,404	14,879 5,961 8,217 5,055 22	16,302	11,341 10,057	10,202 5,400	10,315 6,130	10,231 7,715	14,185 060'S 560'6	11,099 5,674	10,221 <b>6,245</b>	16,038	8,301	12,616 10	23,443	16,262	10,158 00 15.887	13,492 929'01	210'51	12,073 35 14.045	14,603	15,242 4,429	2,43€ 1,22°6	465 965,21	13,000 0,007	17,963	15,389	3,730 685'71	17,754	9,164 %	15,50	7,702 659 'S	12,149	13,350
2.8 <td>% %   % \$2,12%   % 22,2%   % 23,1%   % 23,1%   % 23,1%   % 23,1%   % 23,1%   % 24,1%   % 23,0%   % 23,0%   % 23,0%   % 23,0%   % 23,0%   % 23,0%   % 23,0%   % 23,0%   % 23,0%   % 23,0%   % 23,0%   % 24,2%   % 24,2%   % 24,2%   % 24,2%   % 24,2%   % 24,2%   % 24,2%   % 24,2%   % 24,2%   % 27,3%   % 27,3%   % 27,3%   % 27,3%   %</td> <td>23 March 20</td> <td>6 April 20</td> <td>13 April 20</td> <td>20 April 20 27 April 20</td> <td>4 May 20</td> <td>11 May 20</td> <td>18 May 20</td> <td>1 June 20</td> <td>8 June 20</td> <td>15 June 20</td> <td>22 June 20</td> <td>29 June 20</td> <td>6 July 20</td> <td>20 July 20</td> <td>02 yluc 03 27 July 20:</td> <td>3 August 20</td> <td>10 August 20</td> <td>17 August 20 24 August 20</td> <td>31 August 20</td> <td>September 20</td> <td>September 20 September 20</td> <td>September 20</td> <td>5 October 20</td> <td>L2 October 20</td> <td>S October 20</td> <td>November 20</td> <td>November 20</td> <td>운</td> <td>November 20</td> <td>November 20</td> <td>mber mhar</td> <td>nber</td> <td>December 20</td> <td>4 January 20</td> <td>11 January 20</td>	% %   % \$2,12%   % 22,2%   % 23,1%   % 23,1%   % 23,1%   % 23,1%   % 23,1%   % 24,1%   % 23,0%   % 23,0%   % 23,0%   % 23,0%   % 23,0%   % 23,0%   % 23,0%   % 23,0%   % 23,0%   % 23,0%   % 23,0%   % 24,2%   % 24,2%   % 24,2%   % 24,2%   % 24,2%   % 24,2%   % 24,2%   % 24,2%   % 24,2%   % 27,3%   % 27,3%   % 27,3%   % 27,3%   %	23 March 20	6 April 20	13 April 20	20 April 20 27 April 20	4 May 20	11 May 20	18 May 20	1 June 20	8 June 20	15 June 20	22 June 20	29 June 20	6 July 20	20 July 20	02 yluc 03 27 July 20:	3 August 20	10 August 20	17 August 20 24 August 20	31 August 20	September 20	September 20 September 20	September 20	5 October 20	L2 October 20	S October 20	November 20	November 20	운	November 20	November 20	mber mhar	nber	December 20	4 January 20	11 January 20
	6. 11 11 11 11 11 11 11 11 11 11 11 11 11	l hou			med (	due	to C	ovi	D -	19											7:	21	28			- (	* N	6	16	23	30	7 92	21 2	28		

COVID - 19 Other



Changing the global health economy

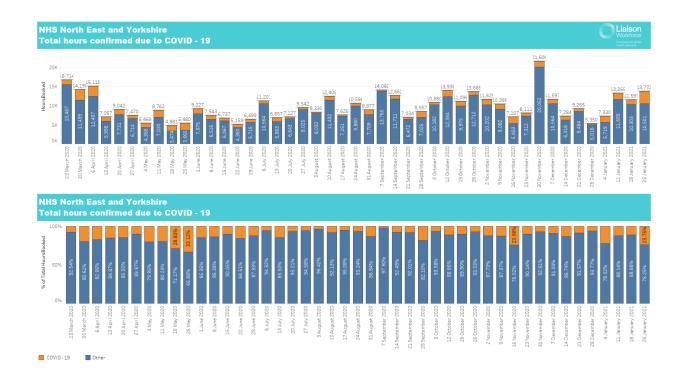


IS Sou tal ho				me	d d	ue (	to C	:0\	/ID	- 19	9																													C	Li	aiso orkford
15К 12,682 10К 5К Н	12,959	020 10'645	9,637 2, <sup>138</sup>	922,21	10,931 5,59:	12,307	15,600	2,85: 91 982 01 020	,714 601'8		9,400	020 9,424 <mark>3,579</mark> 0	8,522 2,968 66	10,483		330	9,904 <mark>2,9</mark>	,331 9'503	10,839 3,150 66	16,522	15,557	3524 3524 3524 3524 3524 3524 3524 3524	12,558	10,3	016'2 020	17,746 19,202	020 15,567 2,978 24	11,140	,508	1,021 592 <sup>°</sup> 6	2,785 890 (11	er 2020 13,590	608'8 0203	9,324 EIE'8	020 13,057 13,020		12,241	8,973	3,817 280 °	2021 11,033 55 88	13,544	958,6
23 March 2020			st		27 April 2020				25 May 2020			15 June 2020	22 June 2020	29 June 2020	6 July 2020	13 July 2020	20 July 2020	27 July 2020	3 August 2020	10 August 2020	17 August 2020	24 Au gust 2020	31 August 2020	14 September 2020	21 September 2020	28 September 2020	5 October 2020	12 October 2020	19 October 2020	26 October 2020	2 November 2020	-9	16 November 2020	23 November 2020	30 November 2020	7 December 2	14 December 2020	21 December 2020	28 December 2020	4 January 2021	11 January 2021	18 Janu ary 2021
tal ho	burs		25.93%	me	33.85%					- 15	23.53%	27.52%	25.83%			36.56%	23.11%								24.22%				24.82%													
50% - <sup>2</sup> 6 50% - 50%	81.08%	80.06%	74.07%	82.52%	66.15%	84.36%	82.58%	80.81%	83.48%	82.35%	76.47%	72.48%	74.17%	85.92%	80.78%	63.44%	76.89%	81.22%	77.48%	91.58%	81.69%	88.03%	93.60%	85.53% 00 CTM	75.78%	94.14%	83.94%	84.77%	75.18%	84.07%	86.54%	88.53%	87.13%	89.15%	89.76%	87.53%	93.95%	78.15%	80.87%	79.45%	77.68%	79.85%
	30 March 2020	6 April 2020	13 April 2020	20 April 2020	27 April 2020	4 May 2020	11 May 2020	18 May 2020	25 May 2020	1 June 2020	8 June 2020	15 June 2020	22 June 2020	29 June 2020	6 July 2020	13 July 2020	20 July 2020	27 July 2020	3 August 2020	10 August 2020	17 August 2020	24 August 2020	31 August 2020	/ September 2020	21 September 2020	28 September 2020	5 October 2020	12 October 2020	19 October 2020	26 October 2020	2 November 2020	2020	16 November 2020	23 November 2020	30 November 2020	7 December 2020	14 December 2020	21 December 2020	28 December 2020	4 January 2021	11 January 2021	18 January 2021

COVID - 19 Other



Changing the global health economy



																																		8,13	36
5,692 902'2 987 87	2,308 3,437 5,232	3,1 142 156'T	5,047 926'2 121'2	851	587	40 2,88 000 1 000 1	3,537	1,713	,135 2, <b>813</b> 2,	006 <sub>1,7</sub>	3,7	72 4,14	<sup>8</sup> 3,904		2,349	1,034 11 11	2,7	87 1,452 500 1	2,692	4,211 33 εοζ΄ε	740 685 ci	352 1,86 267 2	32,027	4,567 987'7	_	4,4 462 505 °	2,154 765'T	1,772	4,320 082's	1,583	3, 2,804 886.'T	.953 6/2°°	5,30 173	5.400 2.735	2,9
23 March 2020 30 March 2020	6 April 2020	13 April 2020	27 April 2020	4 May 2020	11 May 2020	25 May 2020	1June 2020	8 June 2020	15 June 2020	22 June 2020	23 June 2020	13 July 2020	20 July 2020	27 July 2020	3 August 2020	10 August 2020	17 August 2020	31 August 2020	7 September 2020	14 September 2020	21 September 2020	28 September 2020 5 October 2020	12 October 2020	19 October 2020	26 October 2020	2 November 2020 9 November 2020	16 November 2020	23 November 2020	30 November 2020	7 December 2020	14 December 2020	21 December 2020	28 December 2020 4 January 2021	11 January 2021	18. January 2021
East	of En	nalai	nd																																
hours				due	to C	ovi	D - 1	19		38%	5%	32.84%	24.06%	29%	8%	27.04%							2007.0				26.00%			.04%	29.11%		25.40%	13 6.7%	796
	59.83%			<b>due</b> 83.51%	45.53% 54.47%	1 <b>VO</b>	D - 1	40.52% 59.48%	31.97% 68.03%	49.12% 50.8%	42.78% 57.22%	67.16% 32.84%	75.94% 24.06% 85.81%	65.01% 44.29%	46.52% 53.48%	72.96% 27.04%	82.54%	100.00% 485,888	35.47% 64.53%	87.93%	95.96%	87.50%	81.40%	97.12%	96.81%	95.45%	80.15% 26.00%	83.51%	87.49%	54,96% 45.04%	70.89% 29.11%	85.48%	74.60% 25.40% 77.44%	66 38% 33 6.7%	48 43% C1 57%

COVID-19 Other



Changing the global health economy

#### Data source:

Based on booking data from over 60 trusts using STAFFflow and TempRE.

#### **Confidentiality:**

Recipients may not copy, reproduce, distribute, publish, display, modify, create derivative works, transmit, or in any way exploit any of the content contained in this report. All rights reserved.

Copyright © 2021 Liaison Financial Services Ltd